

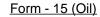


Details/Information to be Submitted in respect of Fuel for Computation of Energy Charges

Name of the Petitioner : Damodar Valley Corporation

Name of the Generating RTPS (1-2)

SI	DESCRIPTION	UNIT	Domestic	Imported
A)	OPENING QUANTITY			
1.	Opening quantity of Oil	(KL)	1822.7205	-
2.	Value of Stock	(Rs.)	81651561	-
B)	QUANTITY			
3.	Quantity of Oil supplied by Oil Company	(KL)	459.168	-
4.	Adjustment (+/-) in quantity supplied made by Oil Company	(KL)	0	-
5.	Oil supplied by Oil Company (3+4)	(KL)	459.168	-
6.	Normative Transit & Handling Losses (For oil based Projects)	(KL)	0	-
7.	Net Oil Supplied (5-7)	(KL)	459.168	-
C)	PRICE			
8.	Amount charged by the Oil Company	(Rs.)	25504077	-
9.	Adjustment (+/-) in amount charged made by Oil Company	(Rs.)	0	-
10.	Handling, Sampling and such other similar charges	(Rs.)	0	-
11.	Total amount charged (8+9+10)	(Rs.)	25504077	-
D)	TRANSPORTATION			
12.	Transportation charges by rail/ship/road/other transport	(Rs.)	0	-
	By Rail	(Rs.)	0	-
	By Road	(Rs.)	0	-
	By Ship	(Rs.)	0	-
	Other Means	(Rs.)	0	-
13.	Adjustment (+/-) in amount charged made by Railways/Transport Company	(Rs.)	0	-
14.	Demurrage Charges, if any	(Rs.)	0	-
15.	Cost of diesel in transporting oil through MGR system, if applicable	(Rs.)	0	-
16.	Total transportation charges (12+13+14+15)	(Rs.)	0	-
17.	Total amount charged for oil supplied including transportation (11+16)	(Rs.)	25504077	-
E)	TOTAL COST			
18.	Landed cost of Oil (2+17)/(1+7)	Rs./KL	46959.19	-
19.	Blending Ratio (Domestic/Imported)	%		
20.	Weighted average cost of Oil for preceding three months	Rs./KL		-
F)	QUALITY			
21.	GCV of Domestic Oil of the opening oil stock as per bill of Oil Company	(kCal/ Lit)	NA	-
22.	GCV of Domestic Oil supplied as per bill of Oil Company	(kCal/ Lit)	NA	-
23.	GCV of Imported Oil of the opening stock as per bill Oil Company	(kCal/ Lit)	NA	-
24.	GCV of Imported Oil supplied as per bill Oil Company	(kCal/ Lit)	NA	-
25.	Weighted average GCV of oil as Billed	(kCal/ Lit)		-
26.	GCV of Domestic Oil of the opening stock as received at Station	(kCal/ Lit)	10387	-
27.	GCV of Domestic Oil supplied as received at Station	(kCal/ Lit)	10426.76	-
28.	GCV of Imported Oil of opening stock as received at Station	(kCal/ Lit)		-
29.	GCV of Imported Oil supplied as received at Station	(kCal/ Lit)		-
30.	Weighted average GCV of oil as Received	(kCal/ Lit)	10395	_






Details/Information to be Submitted in respect of Fuel for Computation of Energy Charges

Name of the Petitioner : Damodar Valley Corporation

Name of the Generating BTPS-A

SI	DESCRIPTION	UNIT	Domestic	Imported
A)	OPENING QUANTITY			· · · · · · · · · · · · · · · · · · ·
1.	Opening quantity of Oil	(KL)	2169.53	-
2.	Value of Stock	(Rs.)	98011984.59	-
B)	QUANTITY			
3.	Quantity of Oil supplied by Oil Company	(KL)	0	-
4.	Adjustment (+/-) in quantity supplied made by Oil Company	(KL)	0	-
5.	Oil supplied by Oil Company (3+4)	(KL)	0	-
6.	Normative Transit & Handling Losses (For oil based Projects)	(KL)	0	-
7.	Net Oil Supplied (5-7)	(KL)	0	-
C)	PRICE			
8.	Amount charged by the Oil Company	(Rs.)	0	=
9.	Adjustment (+/-) in amount charged made by Oil Company	(Rs.)	0	-
10.	Handling, Sampling and such other similar charges	(Rs.)	0	-
11.	Total amount charged (8+9+10)	(Rs.)	0	<u>-</u>
D)	TRANSPORTATION			
12.	Transportation charges by rail/ship/road/other transport	(Rs.)	0	-
	By Rail	(Rs.)	0	-
	By Road	(Rs.)	0	-
	By Ship	(Rs.)	0	-
	Other Means	(Rs.)	0	-
13.	Adjustment (+/-) in amount charged made by Railways/Transport Company	(Rs.)	0	-
14.	Demurrage Charges, if any	(Rs.)	0	-
15.	Cost of diesel in transporting oil through MGR system, if applicable	(Rs.)	0	-
16.	Total transportation charges (12+13+14+15)	(Rs.)	0	-
17.	Total amount charged for oil supplied including transportation (11+16)	(Rs.)	0	-
E)	TOTAL COST			
18.	Landed cost of Oil (2+17)/(1+7)	Rs./KL	45176.6	-
19.	Blending Ratio (Domestic/Imported)	%		
20.	Weighted average cost of Oil for preceding three months	Rs./KL		-
F)	QUALITY			
21.	GCV of Domestic Oil of the opening oil stock as per bill of Oil Company	(kCal/ Lit)	NA	-
22.	GCV of Domestic Oil supplied as per bill of Oil Company	(kCal/ Lit)	NA	-
23.	GCV of Imported Oil of the opening stock as per bill Oil Company	(kCal/ Lit)	NA	-
24.	GCV of Imported Oil supplied as per bill Oil Company	(kCal/ Lit)	NA	-
25.	Weighted average GCV of oil as Billed	(kCal/ Lit)		-
26.	GCV of Domestic Oil of the opening stock as received at Station	(kCal/ Lit)	9834	-
27.	GCV of Domestic Oil supplied as received at Station	(kCal/ Lit)	0	-
28.	GCV of Imported Oil of opening stock as received at Station	(kCal/ Lit)		-
29.	GCV of Imported Oil supplied as received at Station	(kCal/ Lit)		-
30.	Weighted average GCV of oil as Received	(kCal/ Lit)	9834	-






Details/Information to be Submitted in respect of Fuel for Computation of Energy Charges

Name of the Petitioner : Damodar Valley Corporation

Name of the Generating CTPS (7-8)

SI	DESCRIPTION	UNIT	<u>Domestic</u>	Imported
A)	OPENING QUANTITY	51117	Somotio	portou
1.	Opening quantity of Oil	(KL)	2035.57	-
2.	Value of Stock	(Rs.)	98905276.68	-
B)	QUANTITY			
3.	Quantity of Oil supplied by Oil Company	(KL)	0	-
4.	Adjustment (+/-) in quantity supplied made by Oil Company	(KL)	0	-
5.	Oil supplied by Oil Company (3+4)	(KL)	0	-
6.	Normative Transit & Handling Losses (For oil based Projects)	(KL)	0	-
7.	Net Oil Supplied (5-7)	(KL)	0	-
C)	PRICE			
8.	Amount charged by the Oil Company	(Rs.)	0	-
9.	Adjustment (+/-) in amount charged made by Oil Company	(Rs.)	0	-
10.	Handling, Sampling and such other similar charges	(Rs.)	0	-
11.	Total amount charged (8+9+10)	(Rs.)	0	-
D)	TRANSPORTATION			
12.	Transportation charges by rail/ship/road/other transport	(Rs.)	0	-
	By Rail	(Rs.)	0	-
	By Road	(Rs.)	0	-
	By Ship	(Rs.)	0	-
	Other Means	(Rs.)	0	-
13.	Adjustment (+/-) in amount charged made by Railways/Transport Company	(Rs.)	0	-
14.	Demurrage Charges, if any	(Rs.)	0	-
15.	Cost of diesel in transporting oil through MGR system, if applicable	(Rs.)	0	-
16.	Total transportation charges (12+13+14+15)	(Rs.)	0	-
17.	Total amount charged for oil supplied including transportation (11+16)	(Rs.)	0	-
E)	TOTAL COST			
18.	Landed cost of Oil (2+17)/(1+7)	Rs./KL	48588.49	-
19.	Blending Ratio (Domestic/Imported)	%		
20.	Weighted average cost of Oil for preceding three months	Rs./KL		-
F)	QUALITY			
21.	GCV of Domestic Oil of the opening oil stock as per bill of Oil Company	(kCal/ Lit)	NA	-
22.	GCV of Domestic Oil supplied as per bill of Oil Company	(kCal/ Lit)	NA	<u>-</u>
23.	GCV of Imported Oil of the opening stock as per bill Oil Company	(kCal/ Lit)	NA	-
24.	GCV of Imported Oil supplied as per bill Oil Company	(kCal/ Lit)	NA	-
25.	Weighted average GCV of oil as Billed	(kCal/ Lit)		-
26.	GCV of Domestic Oil of the opening stock as received at Station	(kCal/ Lit)	9816.15	-
27.	GCV of Domestic Oil supplied as received at Station	(kCal/ Lit)	0	-
28.	GCV of Imported Oil of opening stock as received at Station	(kCal/ Lit)		-
29.	GCV of Imported Oil supplied as received at Station	(kCal/ Lit)		-
30.	Weighted average GCV of oil as Received	(kCal/ Lit)	9816.15	-






Details/Information to be Submitted in respect of Fuel for Computation of Energy Charges

Name of the Petitioner : Damodar Valley Corporation

Name of the Generating DSTPS (1-2)

SI	DESCRIPTION	UNIT	Domestic	Imported
A)	OPENING QUANTITY			
1.	Opening quantity of Oil	(KL)	2511.6	-
2.	Value of Stock	(Rs.)	104693130.53	-
B)	QUANTITY			
3.	Quantity of Oil supplied by Oil Company	(KL)	0	-
4.	Adjustment (+/-) in quantity supplied made by Oil Company	(KL)	0	-
5.	Oil supplied by Oil Company (3+4)	(KL)	0	-
6.	Normative Transit & Handling Losses (For oil based Projects)	(KL)	0	-
7.	Net Oil Supplied (5-7)	(KL)	0	-
C)	PRICE			
8.	Amount charged by the Oil Company	(Rs.)	0	-
9.	Adjustment (+/-) in amount charged made by Oil Company	(Rs.)	0	-
10.	Handling, Sampling and such other similar charges	(Rs.)	0	-
11.	Total amount charged (8+9+10)	(Rs.)	0	
D)	TRANSPORTATION			
12.	Transportation charges by rail/ship/road/other transport	(Rs.)	0	-
	By Rail	(Rs.)	0	-
	By Road	(Rs.)	0	=
	By Ship	(Rs.)	0	-
	Other Means	(Rs.)	0	-
13.	Adjustment (+/-) in amount charged made by Railways/Transport Company	(Rs.)	0	-
14.	Demurrage Charges, if any	(Rs.)	0	-
15.	Cost of diesel in transporting oil through MGR system, if applicable	(Rs.)	0	-
16.	Total transportation charges (12+13+14+15)	(Rs.)	0	-
17.	Total amount charged for oil supplied including transportation (11+16)	(Rs.)	0	-
E)	TOTAL COST			
18.	Landed cost of Oil (2+17)/(1+7)	Rs./KL	41683.84	-
19.	Blending Ratio (Domestic/Imported)	%		
20.	Weighted average cost of Oil for preceding three months	Rs./KL		-
F)	QUALITY			
21.	GCV of Domestic Oil of the opening oil stock as per bill of Oil Company	(kCal/ Lit)	NA	-
22.	GCV of Domestic Oil supplied as per bill of Oil Company	(kCal/ Lit)	NA	-
23.	GCV of Imported Oil of the opening stock as per bill Oil Company	(kCal/ Lit)	NA	-
24.	GCV of Imported Oil supplied as per bill Oil Company	(kCal/ Lit)	NA	-
25.	Weighted average GCV of oil as Billed	(kCal/ Lit)		-
26.	GCV of Domestic Oil of the opening stock as received at Station	(kCal/ Lit)	10266.86	-
27.	GCV of Domestic Oil supplied as received at Station	(kCal/ Lit)	0	-
28.	GCV of Imported Oil of opening stock as received at Station	(kCal/ Lit)		-
29.	GCV of Imported Oil supplied as received at Station	(kCal/ Lit)		-
30.	Weighted average GCV of oil as Received	(kCal/ Lit)	10266.86	-






Details/Information to be Submitted in respect of Fuel for Computation of Energy Charges

Name of the Petitioner : Damodar Valley Corporation

Name of the Generating KTPS (1-2)

SI	DESCRIPTION	UNIT	Domestic	Imported
A)	OPENING QUANTITY	-		
1.	Opening quantity of Oil	(KL)	1663.99	-
2.	Value of Stock	(Rs.)	69882658	-
B)	QUANTITY			
3.	Quantity of Oil supplied by Oil Company	(KL)	0	-
4.	Adjustment (+/-) in quantity supplied made by Oil Company	(KL)	0	-
5.	Oil supplied by Oil Company (3+4)	(KL)	0	-
6.	Normative Transit & Handling Losses (For oil based Projects)	(KL)	0	-
7.	Net Oil Supplied (5-7)	(KL)	0	-
C)	PRICE			
8.	Amount charged by the Oil Company	(Rs.)	0	-
9.	Adjustment (+/-) in amount charged made by Oil Company	(Rs.)	0	-
10.	Handling, Sampling and such other similar charges	(Rs.)	0	-
11.	Total amount charged (8+9+10)	(Rs.)	0	-
D)	TRANSPORTATION			
12.	Transportation charges by rail/ship/road/other transport	(Rs.)	0	-
	By Rail	(Rs.)	0	-
	By Road	(Rs.)	0	-
	By Ship	(Rs.)	0	-
	Other Means	(Rs.)	0	-
13.	Adjustment (+/-) in amount charged made by Railways/Transport Company	(Rs.)	0	-
14.	Demurrage Charges, if any	(Rs.)	0	-
15.	Cost of diesel in transporting oil through MGR system, if applicable	(Rs.)	0	-
16.	Total transportation charges (12+13+14+15)	(Rs.)	0	-
17.	Total amount charged for oil supplied including transportation (11+16)	(Rs.)	0	-
E)	TOTAL COST			
18.	Landed cost of Oil (2+17)/(1+7)	Rs./KL	41997.04	-
19.	Blending Ratio (Domestic/Imported)	%		
20.	Weighted average cost of Oil for preceding three months	Rs./KL		-
F)	QUALITY			
21.	GCV of Domestic Oil of the opening oil stock as per bill of Oil Company	(kCal/ Lit)	NA	-
22.	GCV of Domestic Oil supplied as per bill of Oil Company	(kCal/ Lit)	NA	-
23.	GCV of Imported Oil of the opening stock as per bill Oil Company	(kCal/ Lit)	NA	-
24.	GCV of Imported Oil supplied as per bill Oil Company	(kCal/ Lit)	NA	-
25.	Weighted average GCV of oil as Billed	(kCal/ Lit)		_
26.	GCV of Domestic Oil of the opening stock as received at Station	(kCal/ Lit)	10371.05	-
27.	GCV of Domestic Oil supplied as received at Station	(kCal/ Lit)	0	-
28.	GCV of Imported Oil of opening stock as received at Station	(kCal/ Lit)		-
29.	GCV of Imported Oil supplied as received at Station	(kCal/ Lit)		-
	Weighted average GCV of oil as Received	(kCal/ Lit)	10371.05	






Details/Information to be Submitted in respect of Fuel for Computation of Energy Charges

Name of the Petitioner : Damodar Valley Corporation

Name of the Generating MTPS (1-4)

SI	DESCRIPTION	UNIT	Domestic	Imported
A)	OPENING QUANTITY			
1.	Opening quantity of Oil	(KL)	2707.26	-
2.	Value of Stock	(Rs.)	121436267.71	-
B)	QUANTITY			
3.	Quantity of Oil supplied by Oil Company	(KL)	0	-
4.	Adjustment (+/-) in quantity supplied made by Oil Company	(KL)	0	-
5.	Oil supplied by Oil Company (3+4)	(KL)	0	-
6.	Normative Transit & Handling Losses (For oil based Projects)	(KL)	0	-
7.	Net Oil Supplied (5-7)	(KL)	0	-
C)	PRICE			
8.	Amount charged by the Oil Company	(Rs.)	0	-
9.	Adjustment (+/-) in amount charged made by Oil Company	(Rs.)	0	-
10.	Handling, Sampling and such other similar charges	(Rs.)	0	-
11.	Total amount charged (8+9+10)	(Rs.)	0	
D)	TRANSPORTATION			
12.	Transportation charges by rail/ship/road/other transport	(Rs.)	0	-
	By Rail	(Rs.)	0	-
	By Road	(Rs.)	0	-
	By Ship	(Rs.)	0	-
	Other Means	(Rs.)	0	-
13.	Adjustment (+/-) in amount charged made by Railways/Transport Company	(Rs.)	0	-
14.	Demurrage Charges, if any	(Rs.)	0	-
15.	Cost of diesel in transporting oil through MGR system, if applicable	(Rs.)	0	-
16.	Total transportation charges (12+13+14+15)	(Rs.)	0	-
17.	Total amount charged for oil supplied including transportation (11+16)	(Rs.)	0	-
E)	TOTAL COST			
18.	Landed cost of Oil (2+17)/(1+7)	Rs./KL	44855.78	-
19.	Blending Ratio (Domestic/Imported)	%		
20.	Weighted average cost of Oil for preceding three months	Rs./KL		-
F)	QUALITY			
21.	GCV of Domestic Oil of the opening oil stock as per bill of Oil Company	(kCal/ Lit)	NA	-
22.	GCV of Domestic Oil supplied as per bill of Oil Company	(kCal/ Lit)	NA	-
23.	GCV of Imported Oil of the opening stock as per bill Oil Company	(kCal/ Lit)	NA	-
24.	GCV of Imported Oil supplied as per bill Oil Company	(kCal/ Lit)	NA	-
25.	Weighted average GCV of oil as Billed	(kCal/ Lit)		-
26.	GCV of Domestic Oil of the opening stock as received at Station	(kCal/ Lit)	10000	-
27.	GCV of Domestic Oil supplied as received at Station	(kCal/ Lit)	0	-
28.	GCV of Imported Oil of opening stock as received at Station	(kCal/ Lit)		-
29.	GCV of Imported Oil supplied as received at Station	(kCal/ Lit)		-
30.	Weighted average GCV of oil as Received	(kCal/ Lit)	10000	_






Details/Information to be Submitted in respect of Fuel for Computation of Energy Charges

Name of the Petitioner : Damodar Valley Corporation

Name of the Generating MTPS (5-6)

SI	DESCRIPTION	UNIT	<u>Domestic</u>	Imported
A)	OPENING QUANTITY			
1.	Opening quantity of Oil	(KL)	2557.88	-
2.	Value of Stock	(Rs.)	114735605.37	-
B)	QUANTITY			
3.	Quantity of Oil supplied by Oil Company	(KL)	0	-
4.	Adjustment (+/-) in quantity supplied made by Oil Company	(KL)	0	-
5.	Oil supplied by Oil Company (3+4)	(KL)	0	-
6.	Normative Transit & Handling Losses (For oil based Projects)	(KL)	0	-
7.	Net Oil Supplied (5-7)	(KL)	0	-
C)	PRICE			
8.	Amount charged by the Oil Company	(Rs.)	0	-
9.	Adjustment (+/-) in amount charged made by Oil Company	(Rs.)	0	-
10.	Handling, Sampling and such other similar charges	(Rs.)	0	-
11.	Total amount charged (8+9+10)	(Rs.)	0	-
D)	TRANSPORTATION			
12.	Transportation charges by rail/ship/road/other transport	(Rs.)	0	-
	By Rail	(Rs.)	0	=
	By Road	(Rs.)	0	-
	By Ship	(Rs.)	0	-
	Other Means	(Rs.)	0	-
13.	Adjustment (+/-) in amount charged made by Railways/Transport Company	(Rs.)	0	-
14.	Demurrage Charges, if any	(Rs.)	0	-
15.	Cost of diesel in transporting oil through MGR system, if applicable	(Rs.)	0	-
16.	Total transportation charges (12+13+14+15)	(Rs.)	0	-
17.	Total amount charged for oil supplied including transportation (11+16)	(Rs.)	0	-
E)	TOTAL COST			
18.	Landed cost of Oil (2+17)/(1+7)	Rs./KL	44855.74	-
19.	Blending Ratio (Domestic/Imported)	%		
20.	Weighted average cost of Oil for preceding three months	Rs./KL		-
F)	QUALITY			
21.	GCV of Domestic Oil of the opening oil stock as per bill of Oil Company	(kCal/ Lit)	NA	-
22.	GCV of Domestic Oil supplied as per bill of Oil Company	(kCal/ Lit)	NA	-
23.	GCV of Imported Oil of the opening stock as per bill Oil Company	(kCal/ Lit)	NA	-
24.	GCV of Imported Oil supplied as per bill Oil Company	(kCal/ Lit)	NA	-
25.	Weighted average GCV of oil as Billed	(kCal/ Lit)		-
26.	GCV of Domestic Oil of the opening stock as received at Station	(kCal/ Lit)	10000	-
27.	GCV of Domestic Oil supplied as received at Station	(kCal/ Lit)	0	-
28.	GCV of Imported Oil of opening stock as received at Station	(kCal/ Lit)		-
29.	GCV of Imported Oil supplied as received at Station	(kCal/ Lit)		-
	Weighted average GCV of oil as Received	(kCal/ Lit)	10000	





Details/Information to be Submitted in respect of Fuel for Computation of Energy Charges

Name of the Petitioner : Damodar Valley Corporation

Name of the Generating MTPS (7-8)

SI	DESCRIPTION	UNIT	Domestic	Imported
A)	OPENING QUANTITY	01111	3000	poco.
1.	Opening quantity of Oil	(KL)	2118.69	-
2.	Value of Stock	(Rs.)	95035363.15	-
B)	QUANTITY			
3.	Quantity of Oil supplied by Oil Company	(KL)	0	-
4.	Adjustment (+/-) in quantity supplied made by Oil Company	(KL)	0	-
5.	Oil supplied by Oil Company (3+4)	(KL)	0	-
6.	Normative Transit & Handling Losses (For oil based Projects)	(KL)	0	-
7.	Net Oil Supplied (5-7)	(KL)	0	-
C)	PRICE			
8.	Amount charged by the Oil Company	(Rs.)	0	-
9.	Adjustment (+/-) in amount charged made by Oil Company	(Rs.)	0	-
10.	Handling, Sampling and such other similar charges	(Rs.)	0	-
11.	Total amount charged (8+9+10)	(Rs.)	0	-
D)	TRANSPORTATION			
12.	Transportation charges by rail/ship/road/other transport	(Rs.)	0	-
	By Rail	(Rs.)	0	-
	By Road	(Rs.)	0	-
	By Ship	(Rs.)	0	-
	Other Means	(Rs.)	0	-
13.	Adjustment (+/-) in amount charged made by Railways/Transport Company	(Rs.)	0	-
14.	Demurrage Charges, if any	(Rs.)	0	-
15.	Cost of diesel in transporting oil through MGR system, if applicable	(Rs.)	0	-
16.	Total transportation charges (12+13+14+15)	(Rs.)	0	-
17.	Total amount charged for oil supplied including transportation (11+16)	(Rs.)	0	-
E)	TOTAL COST			
18.	Landed cost of Oil (2+17)/(1+7)	Rs./KL	44855.72	-
19.	Blending Ratio (Domestic/Imported)	%		
20.	Weighted average cost of Oil for preceding three months	Rs./KL		-
F)	QUALITY			
21.	GCV of Domestic Oil of the opening oil stock as per bill of Oil Company	(kCal/ Lit)	NA	-
22.	GCV of Domestic Oil supplied as per bill of Oil Company	(kCal/ Lit)	NA	-
23.	GCV of Imported Oil of the opening stock as per bill Oil Company	(kCal/ Lit)	NA	-
24.	GCV of Imported Oil supplied as per bill Oil Company	(kCal/ Lit)	NA	-
25.	Weighted average GCV of oil as Billed	(kCal/ Lit)		-
26.	GCV of Domestic Oil of the opening stock as received at Station	(kCal/ Lit)	10000	-
27.	GCV of Domestic Oil supplied as received at Station	(kCal/ Lit)	0	-
28.	GCV of Imported Oil of opening stock as received at Station	(kCal/ Lit)		-
29.	GCV of Imported Oil supplied as received at Station	(kCal/ Lit)		-
30.	Weighted average GCV of oil as Received	(kCal/ Lit)	10000	