

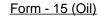


Details/Information to be Submitted in respect of Fuel for Computation of Energy Charges

Name of the Petitioner : Damodar Valley Corporation

Name of the Generating RTPS (1-2)

SI	DESCRIPTION	UNIT	Domestic	Imported
A)	OPENING QUANTITY			
1.	Opening quantity of Oil	(KL)	2378.01	-
2.	Value of Stock	(Rs.)	142807790.59	-
B)	QUANTITY			
3.	Quantity of Oil supplied by Oil Company	(KL)	386.6	-
4.	Adjustment (+/-) in quantity supplied made by Oil Company	(KL)	0	-
5.	Oil supplied by Oil Company (3+4)	(KL)	386.6	-
6.	Normative Transit & Handling Losses (For oil based Projects)	(KL)	0	-
7.	Net Oil Supplied (5-7)	(KL)	386.6	-
C)	PRICE			
8.	Amount charged by the Oil Company	(Rs.)	23131922	-
9.	Adjustment (+/-) in amount charged made by Oil Company	(Rs.)	0	-
10.	Handling, Sampling and such other similar charges	(Rs.)	0	-
11.	Total amount charged (8+9+10)	(Rs.)	23131922	-
D)	TRANSPORTATION			
12.	Transportation charges by rail/ship/road/other transport	(Rs.)	0	-
	By Rail	(Rs.)	0	-
	By Road	(Rs.)	0	-
	By Ship	(Rs.)	0	-
	Other Means	(Rs.)	0	-
13.	Adjustment (+/-) in amount charged made by Railways/Transport Company	(Rs.)	0	-
14.	Demurrage Charges, if any	(Rs.)	0	-
15.	Cost of diesel in transporting oil through MGR system, if applicable	(Rs.)	0	-
16.	Total transportation charges (12+13+14+15)	(Rs.)	0	-
17.	Total amount charged for oil supplied including transportation (11+16)	(Rs.)	23131922	-
E)	TOTAL COST			
18.	Landed cost of Oil (2+17)/(1+7)	Rs./KL	60022.83	-
19.	Blending Ratio (Domestic/Imported)	%		
20.	Weighted average cost of Oil for preceding three months	Rs./KL		-
F)	QUALITY			
21.	GCV of Domestic Oil of the opening oil stock as per bill of Oil Company	(kCal/ Lit)	NA	-
22.	GCV of Domestic Oil supplied as per bill of Oil Company	(kCal/ Lit)	NA	-
23.	GCV of Imported Oil of the opening stock as per bill Oil Company	(kCal/ Lit)	NA	-
24.	GCV of Imported Oil supplied as per bill Oil Company	(kCal/ Lit)	NA	-
25.	Weighted average GCV of oil as Billed	(kCal/ Lit)		-
26.	GCV of Domestic Oil of the opening stock as received at Station	(kCal/ Lit)	10450	-
27.	GCV of Domestic Oil supplied as received at Station	(kCal/ Lit)	10435	-
28.	GCV of Imported Oil of opening stock as received at Station	(kCal/ Lit)		-
29.	GCV of Imported Oil supplied as received at Station	(kCal/ Lit)		-
30.	Weighted average GCV of oil as Received	(kCal/ Lit)	10447.9	





Details/Information to be Submitted in respect of Fuel for Computation of Energy Charges

Name of the Petitioner : Damodar Valley Corporation

Name of the Generating BTPS-A

SI	DESCRIPTION	UNIT	Domestic	Imported
A)	OPENING QUANTITY			
1.	Opening quantity of Oil	(KL)	1185.07	-
2.	Value of Stock	(Rs.)	53497215.31	=
B)	QUANTITY			
3.	Quantity of Oil supplied by Oil Company	(KL)	1643.66	-
4.	Adjustment (+/-) in quantity supplied made by Oil Company	(KL)	0	-
5.	Oil supplied by Oil Company (3+4)	(KL)	1643.66	-
6.	Normative Transit & Handling Losses (For oil based Projects)	(KL)	0	-
7.	Net Oil Supplied (5-7)	(KL)	1643.66	=
C)	PRICE			
8.	Amount charged by the Oil Company	(Rs.)	80102149.97	-
9.	Adjustment (+/-) in amount charged made by Oil Company	(Rs.)	0	-
10.	Handling, Sampling and such other similar charges	(Rs.)	0	-
11.	Total amount charged (8+9+10)	(Rs.)	80102149.97	
D)	TRANSPORTATION			
12.	Transportation charges by rail/ship/road/other transport	(Rs.)	9399414	-
	By Rail	(Rs.)	9399414	-
	By Road	(Rs.)	0	=
	By Ship	(Rs.)	0	-
	Other Means	(Rs.)	0	-
13.	Adjustment (+/-) in amount charged made by Railways/Transport Company	(Rs.)	0	-
14.	Demurrage Charges, if any	(Rs.)	0	-
15.	Cost of diesel in transporting oil through MGR system, if applicable	(Rs.)	0	-
16.	Total transportation charges (12+13+14+15)	(Rs.)	9399414	-
17.	Total amount charged for oil supplied including transportation (11+16)	(Rs.)	89501563.97	-
E)	TOTAL COST			
18.	Landed cost of Oil (2+17)/(1+7)	Rs./KL	50552.29	=
19.	Blending Ratio (Domestic/Imported)	%		
20.	Weighted average cost of Oil for preceding three months	Rs./KL		-
F)	QUALITY			
21.	GCV of Domestic Oil of the opening oil stock as per bill of Oil Company	(kCal/ Lit)	NA	-
22.	GCV of Domestic Oil supplied as per bill of Oil Company	(kCal/ Lit)	NA	-
23.	GCV of Imported Oil of the opening stock as per bill Oil Company	(kCal/ Lit)	NA	-
24.	GCV of Imported Oil supplied as per bill Oil Company	(kCal/ Lit)	NA	-
25.	Weighted average GCV of oil as Billed	(kCal/ Lit)		
26.	GCV of Domestic Oil of the opening stock as received at Station	(kCal/ Lit)	9835.92	-
27.	GCV of Domestic Oil supplied as received at Station	(kCal/ Lit)	9474	-
28.	GCV of Imported Oil of opening stock as received at Station	(kCal/ Lit)		-
29.	GCV of Imported Oil supplied as received at Station	(kCal/ Lit)		-
30.	Weighted average GCV of oil as Received	(kCal/ Lit)	9625.62	-






Details/Information to be Submitted in respect of Fuel for Computation of Energy Charges

Name of the Petitioner : Damodar Valley Corporation

Name of the Generating CTPS (7-8)

SI	DESCRIPTION	UNIT	<u>Domestic</u>	Imported
A)	OPENING QUANTITY			
1.	Opening quantity of Oil	(KL)	1049.31	-
2.	Value of Stock	(Rs.)	52028917.73	-
B)	QUANTITY			
3.	Quantity of Oil supplied by Oil Company	(KL)	0	-
4.	Adjustment (+/-) in quantity supplied made by Oil Company	(KL)	0	-
5.	Oil supplied by Oil Company (3+4)	(KL)	0	-
6.	Normative Transit & Handling Losses (For oil based Projects)	(KL)	0	-
7.	Net Oil Supplied (5-7)	(KL)	0	-
C)	PRICE			
8.	Amount charged by the Oil Company	(Rs.)	0	-
9.	Adjustment (+/-) in amount charged made by Oil Company	(Rs.)	0	-
10.	Handling, Sampling and such other similar charges	(Rs.)	0	-
11.	Total amount charged (8+9+10)	(Rs.)	0	-
D)	TRANSPORTATION			
12.	Transportation charges by rail/ship/road/other transport	(Rs.)	0	-
	By Rail	(Rs.)	0	-
	By Road	(Rs.)	0	-
	By Ship	(Rs.)	0	-
	Other Means	(Rs.)	0	-
13.	Adjustment (+/-) in amount charged made by Railways/Transport Company	(Rs.)	0	-
14.	Demurrage Charges, if any	(Rs.)	0	-
15.	Cost of diesel in transporting oil through MGR system, if applicable	(Rs.)	0	-
16.	Total transportation charges (12+13+14+15)	(Rs.)	0	-
17.	Total amount charged for oil supplied including transportation (11+16)	(Rs.)	0	-
E)	TOTAL COST			
18.	Landed cost of Oil (2+17)/(1+7)	Rs./KL	49583.93	-
19.	Blending Ratio (Domestic/Imported)	%		
20.	Weighted average cost of Oil for preceding three months	Rs./KL		-
F)	QUALITY			
21.	GCV of Domestic Oil of the opening oil stock as per bill of Oil Company	(kCal/ Lit)	NA	-
22.	GCV of Domestic Oil supplied as per bill of Oil Company	(kCal/ Lit)	NA	-
23.	GCV of Imported Oil of the opening stock as per bill Oil Company	(kCal/ Lit)	NA	-
24.	GCV of Imported Oil supplied as per bill Oil Company	(kCal/ Lit)	NA	-
25.	Weighted average GCV of oil as Billed	(kCal/ Lit)		-
26.	GCV of Domestic Oil of the opening stock as received at Station	(kCal/ Lit)	9788.48	-
27.	GCV of Domestic Oil supplied as received at Station	(kCal/ Lit)	0	-
28.	GCV of Imported Oil of opening stock as received at Station	(kCal/ Lit)		-
29.	GCV of Imported Oil supplied as received at Station	(kCal/ Lit)		-
30.	Weighted average GCV of oil as Received	(kCal/ Lit)	9788.48	-






Details/Information to be Submitted in respect of Fuel for Computation of Energy Charges

Name of the Petitioner : Damodar Valley Corporation

Name of the Generating DSTPS (1-2)

SI	DESCRIPTION	UNIT	Domestic	Imported
A)	OPENING QUANTITY	01111	2000	<u>poco.</u>
1.	Opening quantity of Oil	(KL)	3726.05	-
2.	Value of Stock	(Rs.)	209262251.35	-
B)	QUANTITY			
3.	Quantity of Oil supplied by Oil Company	(KL)	0	-
4.	Adjustment (+/-) in quantity supplied made by Oil Company	(KL)	0	-
5.	Oil supplied by Oil Company (3+4)	(KL)	0	-
6.	Normative Transit & Handling Losses (For oil based Projects)	(KL)	0	-
7.	Net Oil Supplied (5-7)	(KL)	0	-
C)	PRICE			
8.	Amount charged by the Oil Company	(Rs.)	0	-
9.	Adjustment (+/-) in amount charged made by Oil Company	(Rs.)	0	-
10.	Handling, Sampling and such other similar charges	(Rs.)	0	-
11.	Total amount charged (8+9+10)	(Rs.)	0	-
D)	TRANSPORTATION			
12.	Transportation charges by rail/ship/road/other transport	(Rs.)	0	-
	By Rail	(Rs.)	0	-
	By Road	(Rs.)	0	-
	By Ship	(Rs.)	0	-
	Other Means	(Rs.)	0	-
13.	Adjustment (+/-) in amount charged made by Railways/Transport Company	(Rs.)	0	-
14.	Demurrage Charges, if any	(Rs.)	0	-
15.	Cost of diesel in transporting oil through MGR system, if applicable	(Rs.)	0	-
16.	Total transportation charges (12+13+14+15)	(Rs.)	0	-
17.	Total amount charged for oil supplied including transportation (11+16)	(Rs.)	0	-
E)	TOTAL COST			
18.	Landed cost of Oil (2+17)/(1+7)	Rs./KL	56161.95	-
19.	Blending Ratio (Domestic/Imported)	%		
20.	Weighted average cost of Oil for preceding three months	Rs./KL		-
F)	QUALITY			
21.	GCV of Domestic Oil of the opening oil stock as per bill of Oil Company	(kCal/ Lit)	NA	-
22.	GCV of Domestic Oil supplied as per bill of Oil Company	(kCal/ Lit)	NA	-
23.	GCV of Imported Oil of the opening stock as per bill Oil Company	(kCal/ Lit)	NA	_
24.	GCV of Imported Oil supplied as per bill Oil Company	(kCal/ Lit)	NA	-
25.	Weighted average GCV of oil as Billed	(kCal/ Lit)		-
26.	GCV of Domestic Oil of the opening stock as received at Station	(kCal/ Lit)	10289.44	-
27.	GCV of Domestic Oil supplied as received at Station	(kCal/ Lit)	0	-
28.	GCV of Imported Oil of opening stock as received at Station	(kCal/ Lit)		-
29.	GCV of Imported Oil supplied as received at Station	(kCal/ Lit)		-
30.	Weighted average GCV of oil as Received	(kCal/ Lit)	10289.44	-






Details/Information to be Submitted in respect of Fuel for Computation of Energy Charges

Name of the Petitioner : Damodar Valley Corporation

Name of the Generating KTPS (1-2)

SI	DESCRIPTION	UNIT	Domestic	Imported
A)	OPENING QUANTITY	-		
1.	Opening quantity of Oil	(KL)	2748.83	-
2.	Value of Stock	(Rs.)	140877185	-
B)	QUANTITY			
3.	Quantity of Oil supplied by Oil Company	(KL)	0	-
4.	Adjustment (+/-) in quantity supplied made by Oil Company	(KL)	0	-
5.	Oil supplied by Oil Company (3+4)	(KL)	0	-
6.	Normative Transit & Handling Losses (For oil based Projects)	(KL)	0	-
7.	Net Oil Supplied (5-7)	(KL)	0	-
C)	PRICE			
8.	Amount charged by the Oil Company	(Rs.)	0	-
9.	Adjustment (+/-) in amount charged made by Oil Company	(Rs.)	0	-
10.	Handling, Sampling and such other similar charges	(Rs.)	0	-
11.	Total amount charged (8+9+10)	(Rs.)	0	-
D)	TRANSPORTATION			
12.	Transportation charges by rail/ship/road/other transport	(Rs.)	0	-
	By Rail	(Rs.)	0	-
	By Road	(Rs.)	0	-
	By Ship	(Rs.)	0	-
	Other Means	(Rs.)	0	-
13.	Adjustment (+/-) in amount charged made by Railways/Transport Company	(Rs.)	0	-
14.	Demurrage Charges, if any	(Rs.)	0	-
15.	Cost of diesel in transporting oil through MGR system, if applicable	(Rs.)	0	-
16.	Total transportation charges (12+13+14+15)	(Rs.)	0	-
17.	Total amount charged for oil supplied including transportation (11+16)	(Rs.)	0	-
E)	TOTAL COST			
18.	Landed cost of Oil (2+17)/(1+7)	Rs./KL	51249.87	-
19.	Blending Ratio (Domestic/Imported)	%		
20.	Weighted average cost of Oil for preceding three months	Rs./KL		-
F)	QUALITY			
21.	GCV of Domestic Oil of the opening oil stock as per bill of Oil Company	(kCal/ Lit)	NA	-
22.	GCV of Domestic Oil supplied as per bill of Oil Company	(kCal/ Lit)	NA	-
23.	GCV of Imported Oil of the opening stock as per bill Oil Company	(kCal/ Lit)	NA	-
24.	GCV of Imported Oil supplied as per bill Oil Company	(kCal/ Lit)	NA	-
25.	Weighted average GCV of oil as Billed	(kCal/ Lit)		-
26.	GCV of Domestic Oil of the opening stock as received at Station	(kCal/ Lit)	10379.88	-
27.	GCV of Domestic Oil supplied as received at Station	(kCal/ Lit)	0	-
28.	GCV of Imported Oil of opening stock as received at Station	(kCal/ Lit)		-
29.	GCV of Imported Oil supplied as received at Station	(kCal/ Lit)		-
30.	Weighted average GCV of oil as Received	(kCal/ Lit)	10379.88	-






Details/Information to be Submitted in respect of Fuel for Computation of Energy Charges

Name of the Petitioner : Damodar Valley Corporation

Name of the Generating MTPS (1-4)

SI	DESCRIPTION	UNIT	<u>Domestic</u>	Imported
A)	OPENING QUANTITY			<u>-</u>
1.	Opening quantity of Oil	(KL)	2978.42	-
2.	Value of Stock	(Rs.)	154026350.96	-
B)	QUANTITY			
3.	Quantity of Oil supplied by Oil Company	(KL)	0	-
4.	Adjustment (+/-) in quantity supplied made by Oil Company	(KL)	0	-
5.	Oil supplied by Oil Company (3+4)	(KL)	0	=
6.	Normative Transit & Handling Losses (For oil based Projects)	(KL)	0	-
7.	Net Oil Supplied (5-7)	(KL)	0	-
C)	PRICE			
8.	Amount charged by the Oil Company	(Rs.)	0	-
9.	Adjustment (+/-) in amount charged made by Oil Company	(Rs.)	0	-
10.	Handling, Sampling and such other similar charges	(Rs.)	0	-
11.	Total amount charged (8+9+10)	(Rs.)	0	-
D)	TRANSPORTATION			
12.	Transportation charges by rail/ship/road/other transport	(Rs.)	0	-
	By Rail	(Rs.)	0	=
	By Road	(Rs.)	0	-
	By Ship	(Rs.)	0	=
	Other Means	(Rs.)	0	=
13.	Adjustment (+/-) in amount charged made by Railways/Transport Company	(Rs.)	0	-
14.	Demurrage Charges, if any	(Rs.)	0	-
15.	Cost of diesel in transporting oil through MGR system, if applicable	(Rs.)	0	-
16.	Total transportation charges (12+13+14+15)	(Rs.)	0	-
17.	Total amount charged for oil supplied including transportation (11+16)	(Rs.)	0	-
E)	TOTAL COST			
18.	Landed cost of Oil (2+17)/(1+7)	Rs./KL	51714.11	-
19.	Blending Ratio (Domestic/Imported)	%		
20.	Weighted average cost of Oil for preceding three months	Rs./KL		-
F)	QUALITY			
21.	GCV of Domestic Oil of the opening oil stock as per bill of Oil Company	(kCal/ Lit)	NA	-
22.	GCV of Domestic Oil supplied as per bill of Oil Company	(kCal/ Lit)	NA	-
23.	GCV of Imported Oil of the opening stock as per bill Oil Company	(kCal/ Lit)	NA	-
24.	GCV of Imported Oil supplied as per bill Oil Company	(kCal/ Lit)	NA	-
25.	Weighted average GCV of oil as Billed	(kCal/ Lit)		=
26.	GCV of Domestic Oil of the opening stock as received at Station	(kCal/ Lit)	10000	-
27.	GCV of Domestic Oil supplied as received at Station	(kCal/ Lit)	0	-
28.	GCV of Imported Oil of opening stock as received at Station	(kCal/ Lit)		-
29.	GCV of Imported Oil supplied as received at Station	(kCal/ Lit)		-
30.	Weighted average GCV of oil as Received	(kCal/ Lit)	10000	-






Details/Information to be Submitted in respect of Fuel for Computation of Energy Charges

Name of the Petitioner : Damodar Valley Corporation

Name of the Generating MTPS (5-6)

SI	DESCRIPTION	UNIT	Domestic	Imported
A)	OPENING QUANTITY			
1.	Opening quantity of Oil	(KL)	2303.8	-
2.	Value of Stock	(Rs.)	119139207.48	-
B)	QUANTITY			
3.	Quantity of Oil supplied by Oil Company	(KL)	0	-
4.	Adjustment (+/-) in quantity supplied made by Oil Company	(KL)	0	-
5.	Oil supplied by Oil Company (3+4)	(KL)	0	-
6.	Normative Transit & Handling Losses (For oil based Projects)	(KL)	0	-
7.	Net Oil Supplied (5-7)	(KL)	0	-
C)	PRICE			
8.	Amount charged by the Oil Company	(Rs.)	0	-
9.	Adjustment (+/-) in amount charged made by Oil Company	(Rs.)	0	-
10.	Handling, Sampling and such other similar charges	(Rs.)	0	-
11.	Total amount charged (8+9+10)	(Rs.)	0	-
D)	TRANSPORTATION			
12.	Transportation charges by rail/ship/road/other transport	(Rs.)	0	-
	By Rail	(Rs.)	0	-
	By Road	(Rs.)	0	-
	By Ship	(Rs.)	0	-
	Other Means	(Rs.)	0	-
13.	Adjustment (+/-) in amount charged made by Railways/Transport Company	(Rs.)	0	-
14.	Demurrage Charges, if any	(Rs.)	0	-
15.	Cost of diesel in transporting oil through MGR system, if applicable	(Rs.)	0	-
16.	Total transportation charges (12+13+14+15)	(Rs.)	0	-
17.	Total amount charged for oil supplied including transportation (11+16)	(Rs.)	0	-
E)	TOTAL COST			
18.	Landed cost of Oil (2+17)/(1+7)	Rs./KL	51714.21	-
19.	Blending Ratio (Domestic/Imported)	%		
20.	Weighted average cost of Oil for preceding three months	Rs./KL		-
F)	QUALITY			
21.	GCV of Domestic Oil of the opening oil stock as per bill of Oil Company	(kCal/ Lit)	NA	-
22.	GCV of Domestic Oil supplied as per bill of Oil Company	(kCal/ Lit)	NA	_
23.	GCV of Imported Oil of the opening stock as per bill Oil Company	(kCal/ Lit)	NA	-
24.	GCV of Imported Oil supplied as per bill Oil Company	(kCal/ Lit)	NA	-
25.	Weighted average GCV of oil as Billed	(kCal/ Lit)		-
26.	GCV of Domestic Oil of the opening stock as received at Station	(kCal/ Lit)	10000	-
27.	GCV of Domestic Oil supplied as received at Station	(kCal/ Lit)	0	-
28.	GCV of Imported Oil of opening stock as received at Station	(kCal/ Lit)		-
29.	GCV of Imported Oil supplied as received at Station	(kCal/ Lit)		-
30.	Weighted average GCV of oil as Received	(kCal/ Lit)	10000	-





Details/Information to be Submitted in respect of Fuel for Computation of Energy Charges

Name of the Petitioner : Damodar Valley Corporation

Name of the Generating MTPS (7-8)

SI	DESCRIPTION	UNIT	Domestic	Imported
A)	OPENING QUANTITY			
1.	Opening quantity of Oil	(KL)	389.6056	-
2.	Value of Stock	(Rs.)	20148123.52	-
B)	QUANTITY			
3.	Quantity of Oil supplied by Oil Company	(KL)	0	-
4.	Adjustment (+/-) in quantity supplied made by Oil Company	(KL)	0	-
5.	Oil supplied by Oil Company (3+4)	(KL)	0	-
6.	Normative Transit & Handling Losses (For oil based Projects)	(KL)	0	-
7.	Net Oil Supplied (5-7)	(KL)	0	-
C)	PRICE			
8.	Amount charged by the Oil Company	(Rs.)	0	-
9.	Adjustment (+/-) in amount charged made by Oil Company	(Rs.)	0	-
10.	Handling, Sampling and such other similar charges	(Rs.)	0	-
11.	Total amount charged (8+9+10)	(Rs.)	0	-
D)	TRANSPORTATION			
12.	Transportation charges by rail/ship/road/other transport	(Rs.)	0	-
	By Rail	(Rs.)	0	-
	By Road	(Rs.)	0	-
	By Ship	(Rs.)	0	-
	Other Means	(Rs.)	0	-
13.	Adjustment (+/-) in amount charged made by Railways/Transport Company	(Rs.)	0	-
14.	Demurrage Charges, if any	(Rs.)	0	-
15.	Cost of diesel in transporting oil through MGR system, if applicable	(Rs.)	0	-
16.	Total transportation charges (12+13+14+15)	(Rs.)	0	-
17.	Total amount charged for oil supplied including transportation (11+16)	(Rs.)	0	-
E)	TOTAL COST			
18.	Landed cost of Oil (2+17)/(1+7)	Rs./KL	51714.15	-
19.	Blending Ratio (Domestic/Imported)	%		
20.	Weighted average cost of Oil for preceding three months	Rs./KL		-
F)	QUALITY			
21.	GCV of Domestic Oil of the opening oil stock as per bill of Oil Company	(kCal/ Lit)	NA	-
22.	GCV of Domestic Oil supplied as per bill of Oil Company	(kCal/ Lit)	NA	
23.	GCV of Imported Oil of the opening stock as per bill Oil Company	(kCal/ Lit)	NA	-
24.	GCV of Imported Oil supplied as per bill Oil Company	(kCal/ Lit)	NA	-
25.	Weighted average GCV of oil as Billed	(kCal/ Lit)		-
26.	GCV of Domestic Oil of the opening stock as received at Station	(kCal/ Lit)	10000	-
27.	GCV of Domestic Oil supplied as received at Station	(kCal/ Lit)	0	-
28.	GCV of Imported Oil of opening stock as received at Station	(kCal/ Lit)		-
29.	GCV of Imported Oil supplied as received at Station	(kCal/ Lit)		-
30.	Weighted average GCV of oil as Received	(kCal/ Lit)	10000	-