

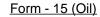


Details/Information to be Submitted in respect of Fuel for Computation of Energy Charges

Name of the Petitioner : Damodar Valley Corporation

Name of the Generating BTPS-A

SI	DESCRIPTION	UNIT	<u>Domestic</u>	Imported
A)	OPENING QUANTITY			
1.	Opening quantity of Oil	(KL)	3838.02	-
2.	Value of Stock	(Rs.)	226266948.94	-
B)	QUANTITY			
3.	Quantity of Oil supplied by Oil Company	(KL)	0	-
4.	Adjustment (+/-) in quantity supplied made by Oil Company	(KL)	0	-
5.	Oil supplied by Oil Company (3+4)	(KL)	0	-
6.	Normative Transit & Handling Losses (For oil based Projects)	(KL)	0	-
7.	Net Oil Supplied (5-7)	(KL)	0	-
C)	PRICE			
8.	Amount charged by the Oil Company	(Rs.)	0	-
9.	Adjustment (+/-) in amount charged made by Oil Company	(Rs.)	0	-
10.	Handling, Sampling and such other similar charges	(Rs.)	0	-
11.	Total amount charged (8+9+10)	(Rs.)	0	
D)	TRANSPORTATION			
12.	Transportation charges by rail/ship/road/other transport	(Rs.)	0	-
	By Rail	(Rs.)	0	<u>-</u>
	By Road	(Rs.)	0	-
	By Ship	(Rs.)	0	-
	Other Means	(Rs.)	0	-
13.	Adjustment (+/-) in amount charged made by Railways/Transport Company	(Rs.)	0	-
14.	Demurrage Charges, if any	(Rs.)	0	-
15.	Cost of diesel in transporting oil through MGR system, if applicable	(Rs.)	0	-
16.	Total transportation charges (12+13+14+15)	(Rs.)	0	-
17.	Total amount charged for oil supplied including transportation (11+16)	(Rs.)	0	-
E)	TOTAL COST			
18.	Landed cost of Oil (2+17)/(1+7)	Rs./KL	58954.08	-
19.	Blending Ratio (Domestic/Imported)	%		
20.	Weighted average cost of Oil for preceding three months	Rs./KL		-
F)	QUALITY			
21.	GCV of Domestic Oil of the opening oil stock as per bill of Oil Company	(kCal/ Lit)	NA	-
22.	GCV of Domestic Oil supplied as per bill of Oil Company	(kCal/ Lit)	NA	-
23.	GCV of Imported Oil of the opening stock as per bill Oil Company	(kCal/ Lit)	NA	-
24.	GCV of Imported Oil supplied as per bill Oil Company	(kCal/ Lit)	NA	-
25.	Weighted average GCV of oil as Billed	(kCal/ Lit)		
26.	GCV of Domestic Oil of the opening stock as received at Station	(kCal/ Lit)	9620	-
27.	GCV of Domestic Oil supplied as received at Station	(kCal/ Lit)	0	-
28.	GCV of Imported Oil of opening stock as received at Station	(kCal/ Lit)		-
29.	GCV of Imported Oil supplied as received at Station	(kCal/ Lit)		-
30.	Weighted average GCV of oil as Received	(kCal/ Lit)	9620	-






Details/Information to be Submitted in respect of Fuel for Computation of Energy Charges

Name of the Petitioner : Damodar Valley Corporation

Name of the Generating CTPS (7-8)

SI	DESCRIPTION	UNIT	<u>Domestic</u>	Imported
A)	OPENING QUANTITY			·
1.	Opening quantity of Oil	(KL)	495.76	-
2.	Value of Stock	(Rs.)	29452612.61	-
B)	QUANTITY			
3.	Quantity of Oil supplied by Oil Company	(KL)	24	-
4.	Adjustment (+/-) in quantity supplied made by Oil Company	(KL)	0	-
5.	Oil supplied by Oil Company (3+4)	(KL)	24	-
6.	Normative Transit & Handling Losses (For oil based Projects)	(KL)	0	-
7.	Net Oil Supplied (5-7)	(KL)	24	-
C)	PRICE			
8.	Amount charged by the Oil Company	(Rs.)	1991347	-
9.	Adjustment (+/-) in amount charged made by Oil Company	(Rs.)	0	-
10.	Handling, Sampling and such other similar charges	(Rs.)	0	-
11.	Total amount charged (8+9+10)	(Rs.)	1991347	-
D)	TRANSPORTATION			
12.	Transportation charges by rail/ship/road/other transport	(Rs.)	0	-
	By Rail	(Rs.)	0	<u>-</u>
	By Road	(Rs.)	0	=
	By Ship	(Rs.)	0	-
	Other Means	(Rs.)	0	-
13.	Adjustment (+/-) in amount charged made by Railways/Transport Company	(Rs.)	0	-
14.	Demurrage Charges, if any	(Rs.)	0	=
15.	Cost of diesel in transporting oil through MGR system, if applicable	(Rs.)	0	-
16.	Total transportation charges (12+13+14+15)	(Rs.)	0	-
17.	Total amount charged for oil supplied including transportation (11+16)	(Rs.)	1991347	-
E)	TOTAL COST			
18.	Landed cost of Oil (2+17)/(1+7)	Rs./KL	60497.07	=
19.	Blending Ratio (Domestic/Imported)	%		
20.	Weighted average cost of Oil for preceding three months	Rs./KL		-
F)	QUALITY			
21.	GCV of Domestic Oil of the opening oil stock as per bill of Oil Company	(kCal/ Lit)	NA	-
22.	GCV of Domestic Oil supplied as per bill of Oil Company	(kCal/ Lit)	NA	-
23.	GCV of Imported Oil of the opening stock as per bill Oil Company	(kCal/ Lit)	NA	-
24.	GCV of Imported Oil supplied as per bill Oil Company	(kCal/ Lit)	NA	-
25.	Weighted average GCV of oil as Billed	(kCal/ Lit)		
26.	GCV of Domestic Oil of the opening stock as received at Station	(kCal/ Lit)	9782.25	-
27.	GCV of Domestic Oil supplied as received at Station	(kCal/ Lit)	9800	-
28.	GCV of Imported Oil of opening stock as received at Station	(kCal/ Lit)		-
29.	GCV of Imported Oil supplied as received at Station	(kCal/ Lit)		-
30.	Weighted average GCV of oil as Received	(kCal/ Lit)	9783.07	=






Details/Information to be Submitted in respect of Fuel for Computation of Energy Charges

Name of the Petitioner : Damodar Valley Corporation

Name of the Generating DSTPS (1-2)

SI	DESCRIPTION	UNIT	Domestic	Imported
A)	OPENING QUANTITY			
1.	Opening quantity of Oil	(KL)	2525.89	-
2.	Value of Stock	(Rs.)	149591298.66	-
B)	QUANTITY			
3.	Quantity of Oil supplied by Oil Company	(KL)	0	-
4.	Adjustment (+/-) in quantity supplied made by Oil Company	(KL)	0	-
5.	Oil supplied by Oil Company (3+4)	(KL)	0	-
6.	Normative Transit & Handling Losses (For oil based Projects)	(KL)	0	-
7.	Net Oil Supplied (5-7)	(KL)	0	-
C)	PRICE			
8.	Amount charged by the Oil Company	(Rs.)	0	-
9.	Adjustment (+/-) in amount charged made by Oil Company	(Rs.)	0	-
10.	Handling, Sampling and such other similar charges	(Rs.)	0	-
11.	Total amount charged (8+9+10)	(Rs.)	0	
D)	TRANSPORTATION			
12.	Transportation charges by rail/ship/road/other transport	(Rs.)	0	-
	By Rail	(Rs.)	0	-
	By Road	(Rs.)	0	-
	By Ship	(Rs.)	0	-
	Other Means	(Rs.)	0	-
13.	Adjustment (+/-) in amount charged made by Railways/Transport Company	(Rs.)	0	-
14.	Demurrage Charges, if any	(Rs.)	0	-
15.	Cost of diesel in transporting oil through MGR system, if applicable	(Rs.)	0	-
16.	Total transportation charges (12+13+14+15)	(Rs.)	0	-
17.	Total amount charged for oil supplied including transportation (11+16)	(Rs.)	0	-
E)	TOTAL COST			
18.	Landed cost of Oil (2+17)/(1+7)	Rs./KL	59223.2	-
19.	Blending Ratio (Domestic/Imported)	%		
20.	Weighted average cost of Oil for preceding three months	Rs./KL		-
F)	QUALITY			
21.	GCV of Domestic Oil of the opening oil stock as per bill of Oil Company	(kCal/ Lit)	NA	-
22.	GCV of Domestic Oil supplied as per bill of Oil Company	(kCal/ Lit)	NA	-
23.	GCV of Imported Oil of the opening stock as per bill Oil Company	(kCal/ Lit)	NA	-
24.	GCV of Imported Oil supplied as per bill Oil Company	(kCal/ Lit)	NA	-
25.	Weighted average GCV of oil as Billed	(kCal/ Lit)		-
26.	GCV of Domestic Oil of the opening stock as received at Station	(kCal/ Lit)	10296.94	-
27.	GCV of Domestic Oil supplied as received at Station	(kCal/ Lit)	0	-
28.	GCV of Imported Oil of opening stock as received at Station	(kCal/ Lit)		-
29.	GCV of Imported Oil supplied as received at Station	(kCal/ Lit)		-
30.	Weighted average GCV of oil as Received	(kCal/ Lit)	10296.94	_






Details/Information to be Submitted in respect of Fuel for Computation of Energy Charges

Name of the Petitioner : Damodar Valley Corporation

Name of the Generating KTPS (1-2)

SI	DESCRIPTION	UNIT	<u>Domestic</u>	Imported
A)	OPENING QUANTITY			
1.	Opening quantity of Oil	(KL)	3888.22	-
2.	Value of Stock	(Rs.)	217866231	-
B)	QUANTITY			
3.	Quantity of Oil supplied by Oil Company	(KL)	0	-
4.	Adjustment (+/-) in quantity supplied made by Oil Company	(KL)	0	-
5.	Oil supplied by Oil Company (3+4)	(KL)	0	-
6.	Normative Transit & Handling Losses (For oil based Projects)	(KL)	0	-
7.	Net Oil Supplied (5-7)	(KL)	0	=
C)	PRICE			
8.	Amount charged by the Oil Company	(Rs.)	0	-
9.	Adjustment (+/-) in amount charged made by Oil Company	(Rs.)	0	-
10.	Handling, Sampling and such other similar charges	(Rs.)	0	-
11.	Total amount charged (8+9+10)	(Rs.)	0	-
D)	TRANSPORTATION			
12.	Transportation charges by rail/ship/road/other transport	(Rs.)	0	-
	By Rail	(Rs.)	0	-
	By Road	(Rs.)	0	-
	By Ship	(Rs.)	0	-
	Other Means	(Rs.)	0	-
13.	Adjustment (+/-) in amount charged made by Railways/Transport Company	(Rs.)	0	-
14.	Demurrage Charges, if any	(Rs.)	0	-
15.	Cost of diesel in transporting oil through MGR system, if applicable	(Rs.)	0	-
16.	Total transportation charges (12+13+14+15)	(Rs.)	0	-
17.	Total amount charged for oil supplied including transportation (11+16)	(Rs.)	0	-
E)	TOTAL COST			
18.	Landed cost of Oil (2+17)/(1+7)	Rs./KL	56032.38	-
19.	Blending Ratio (Domestic/Imported)	%		
20.	Weighted average cost of Oil for preceding three months	Rs./KL		-
F)	QUALITY			
21.	GCV of Domestic Oil of the opening oil stock as per bill of Oil Company	(kCal/ Lit)	NA	-
22.	GCV of Domestic Oil supplied as per bill of Oil Company	(kCal/ Lit)	NA	-
23.	GCV of Imported Oil of the opening stock as per bill Oil Company	(kCal/ Lit)	NA	-
24.	GCV of Imported Oil supplied as per bill Oil Company	(kCal/ Lit)	NA	-
25.	Weighted average GCV of oil as Billed	(kCal/ Lit)		=
26.	GCV of Domestic Oil of the opening stock as received at Station	(kCal/ Lit)	10388	-
27.	GCV of Domestic Oil supplied as received at Station	(kCal/ Lit)	0	-
28.	GCV of Imported Oil of opening stock as received at Station	(kCal/ Lit)		-
29.	GCV of Imported Oil supplied as received at Station	(kCal/ Lit)		-
30.	Weighted average GCV of oil as Received	(kCal/ Lit)	10388	-






Details/Information to be Submitted in respect of Fuel for Computation of Energy Charges

Name of the Petitioner : Damodar Valley Corporation

Name of the Generating MTPS (1-4)

SI	DESCRIPTION	UNIT	Domestic	Imported
A)	OPENING QUANTITY	0	2000.10	poco.
1.	Opening quantity of Oil	(KL)	2408.91	-
2.	Value of Stock	(Rs.)	189648217.4	-
B)	QUANTITY			
3.	Quantity of Oil supplied by Oil Company	(KL)	0	-
4.	Adjustment (+/-) in quantity supplied made by Oil Company	(KL)	0	-
5.	Oil supplied by Oil Company (3+4)	(KL)	0	-
6.	Normative Transit & Handling Losses (For oil based Projects)	(KL)	0	-
7.	Net Oil Supplied (5-7)	(KL)	0	-
C)	PRICE			
8.	Amount charged by the Oil Company	(Rs.)	0	-
9.	Adjustment (+/-) in amount charged made by Oil Company	(Rs.)	0	-
10.	Handling, Sampling and such other similar charges	(Rs.)	0	-
11.	Total amount charged (8+9+10)	(Rs.)	0	-
D)	TRANSPORTATION			
12.	Transportation charges by rail/ship/road/other transport	(Rs.)	0	-
	By Rail	(Rs.)	0	-
	By Road	(Rs.)	0	-
	By Ship	(Rs.)	0	-
	Other Means	(Rs.)	0	-
13.	Adjustment (+/-) in amount charged made by Railways/Transport Company	(Rs.)	0	-
14.	Demurrage Charges, if any	(Rs.)	0	-
15.	Cost of diesel in transporting oil through MGR system, if applicable	(Rs.)	О	-
16.	Total transportation charges (12+13+14+15)	(Rs.)	0	-
17.	Total amount charged for oil supplied including transportation (11+16)	(Rs.)	0	-
E)	TOTAL COST			
18.	Landed cost of Oil (2+17)/(1+7)	Rs./KL	78727.81	-
19.	Blending Ratio (Domestic/Imported)	%		
20.	Weighted average cost of Oil for preceding three months	Rs./KL		-
F)	QUALITY			
21.	GCV of Domestic Oil of the opening oil stock as per bill of Oil Company	(kCal/ Lit)	NA	-
22.	GCV of Domestic Oil supplied as per bill of Oil Company	(kCal/ Lit)	NA	-
23.	GCV of Imported Oil of the opening stock as per bill Oil Company	(kCal/ Lit)	NA	-
24.	GCV of Imported Oil supplied as per bill Oil Company	(kCal/ Lit)	NA	-
25.	Weighted average GCV of oil as Billed	(kCal/ Lit)		-
26.	GCV of Domestic Oil of the opening stock as received at Station	(kCal/ Lit)	10012.23	-
27.	GCV of Domestic Oil supplied as received at Station	(kCal/ Lit)	0	-
28.	GCV of Imported Oil of opening stock as received at Station	(kCal/ Lit)		-
29.	GCV of Imported Oil supplied as received at Station	(kCal/ Lit)		-
30.	Weighted average GCV of oil as Received	(kCal/ Lit)	10012.23	_






Details/Information to be Submitted in respect of Fuel for Computation of Energy Charges

Name of the Petitioner : Damodar Valley Corporation

Name of the Generating MTPS (5-6)

SI	DESCRIPTION	UNIT	<u>Domestic</u>	Imported
A)	OPENING QUANTITY			· ·
1.	Opening quantity of Oil	(KL)	2109.18	-
2.	Value of Stock	(Rs.)	167949765.6	-
B)	QUANTITY			
3.	Quantity of Oil supplied by Oil Company	(KL)	0	-
4.	Adjustment (+/-) in quantity supplied made by Oil Company	(KL)	0	-
5.	Oil supplied by Oil Company (3+4)	(KL)	0	-
6.	Normative Transit & Handling Losses (For oil based Projects)	(KL)	0	-
7.	Net Oil Supplied (5-7)	(KL)	0	-
C)	PRICE			
8.	Amount charged by the Oil Company	(Rs.)	0	-
9.	Adjustment (+/-) in amount charged made by Oil Company	(Rs.)	0	-
10.	Handling, Sampling and such other similar charges	(Rs.)	0	-
11.	Total amount charged (8+9+10)	(Rs.)	0	-
D)	TRANSPORTATION			
12.	Transportation charges by rail/ship/road/other transport	(Rs.)	0	-
	By Rail	(Rs.)	0	-
	By Road	(Rs.)	0	-
	By Ship	(Rs.)	0	-
	Other Means	(Rs.)	0	-
13.	Adjustment (+/-) in amount charged made by Railways/Transport Company	(Rs.)	0	-
14.	Demurrage Charges, if any	(Rs.)	0	-
15.	Cost of diesel in transporting oil through MGR system, if applicable	(Rs.)	0	-
16.	Total transportation charges (12+13+14+15)	(Rs.)	0	-
17.	Total amount charged for oil supplied including transportation (11+16)	(Rs.)	0	-
E)	TOTAL COST			
18.	Landed cost of Oil (2+17)/(1+7)	Rs./KL	79627.99	-
19.	Blending Ratio (Domestic/Imported)	%		
20.	Weighted average cost of Oil for preceding three months	Rs./KL		-
F)	QUALITY			
21.	GCV of Domestic Oil of the opening oil stock as per bill of Oil Company	(kCal/ Lit)	NA	-
22.	GCV of Domestic Oil supplied as per bill of Oil Company	(kCal/ Lit)	NA	-
23.	GCV of Imported Oil of the opening stock as per bill Oil Company	(kCal/ Lit)	NA	-
24.	GCV of Imported Oil supplied as per bill Oil Company	(kCal/ Lit)	NA	-
25.	Weighted average GCV of oil as Billed	(kCal/ Lit)		-
26.	GCV of Domestic Oil of the opening stock as received at Station	(kCal/ Lit)	10017.37	-
27.	GCV of Domestic Oil supplied as received at Station	(kCal/ Lit)	0	-
28.	GCV of Imported Oil of opening stock as received at Station	(kCal/ Lit)		-
29.	GCV of Imported Oil supplied as received at Station	(kCal/ Lit)		-
30.	Weighted average GCV of oil as Received	(kCal/ Lit)	10017.37	_






Details/Information to be Submitted in respect of Fuel for Computation of Energy Charges

Name of the Petitioner : Damodar Valley Corporation

Name of the Generating MTPS (7-8)

SI	DESCRIPTION	UNIT	Domestic	Imported
A)	OPENING QUANTITY			
1.	Opening quantity of Oil	(KL)	788.99	-
2.	Value of Stock	(Rs.)	67326546.3	-
B)	QUANTITY			
3.	Quantity of Oil supplied by Oil Company	(KL)	0	-
4.	Adjustment (+/-) in quantity supplied made by Oil Company	(KL)	0	-
5.	Oil supplied by Oil Company (3+4)	(KL)	0	=
6.	Normative Transit & Handling Losses (For oil based Projects)	(KL)	0	-
7.	Net Oil Supplied (5-7)	(KL)	0	=
C)	PRICE			
8.	Amount charged by the Oil Company	(Rs.)	0	-
9.	Adjustment (+/-) in amount charged made by Oil Company	(Rs.)	0	-
10.	Handling, Sampling and such other similar charges	(Rs.)	0	-
11.	Total amount charged (8+9+10)	(Rs.)	0	-
D)	TRANSPORTATION			
12.	Transportation charges by rail/ship/road/other transport	(Rs.)	0	-
	By Rail	(Rs.)	0	-
	By Road	(Rs.)	0	=
	By Ship	(Rs.)	0	-
	Other Means	(Rs.)	0	-
13.	Adjustment (+/-) in amount charged made by Railways/Transport Company	(Rs.)	0	-
14.	Demurrage Charges, if any	(Rs.)	0	-
15.	Cost of diesel in transporting oil through MGR system, if applicable	(Rs.)	0	-
16.	Total transportation charges (12+13+14+15)	(Rs.)	0	=
17.	Total amount charged for oil supplied including transportation (11+16)	(Rs.)	0	-
E)	TOTAL COST			
18.	Landed cost of Oil (2+17)/(1+7)	Rs./KL	85332.57	=
19.	Blending Ratio (Domestic/Imported)	%		
20.	Weighted average cost of Oil for preceding three months	Rs./KL		-
F)	QUALITY			
21.	GCV of Domestic Oil of the opening oil stock as per bill of Oil Company	(kCal/ Lit)	NA	-
22.	GCV of Domestic Oil supplied as per bill of Oil Company	(kCal/ Lit)	NA	-
23.	GCV of Imported Oil of the opening stock as per bill Oil Company	(kCal/ Lit)	NA	-
24.	GCV of Imported Oil supplied as per bill Oil Company	(kCal/ Lit)	NA	-
25.	Weighted average GCV of oil as Billed	(kCal/ Lit)		-
26.	GCV of Domestic Oil of the opening stock as received at Station	(kCal/ Lit)	10012.93	-
27.	GCV of Domestic Oil supplied as received at Station	(kCal/ Lit)	0	-
28.	GCV of Imported Oil of opening stock as received at Station	(kCal/ Lit)		-
29.	GCV of Imported Oil supplied as received at Station	(kCal/ Lit)		-
30.	Weighted average GCV of oil as Received	(kCal/ Lit)	10012.93	-





Details/Information to be Submitted in respect of Fuel for Computation of Energy Charges

Name of the Petitioner : Damodar Valley Corporation

Name of the Generating RTPS (1-2)

SI	DESCRIPTION	UNIT	<u>Domestic</u>	Imported
A)	OPENING QUANTITY			
1.	Opening quantity of Oil	(KL)	3171.52	-
2.	Value of Stock	(Rs.)	210247385	-
B)	QUANTITY			
3.	Quantity of Oil supplied by Oil Company	(KL)	289.78	-
4.	Adjustment (+/-) in quantity supplied made by Oil Company	(KL)	0	-
5.	Oil supplied by Oil Company (3+4)	(KL)	289.78	-
6.	Normative Transit & Handling Losses (For oil based Projects)	(KL)	0	-
7.	Net Oil Supplied (5-7)	(KL)	289.78	-
C)	PRICE			
8.	Amount charged by the Oil Company	(Rs.)	15795884	-
9.	Adjustment (+/-) in amount charged made by Oil Company	(Rs.)	0	-
10.	Handling, Sampling and such other similar charges	(Rs.)	0	-
11.	Total amount charged (8+9+10)	(Rs.)	15795884	-
D)	TRANSPORTATION			
12.	Transportation charges by rail/ship/road/other transport	(Rs.)	0	-
	By Rail	(Rs.)	0	-
	By Road	(Rs.)	0	-
	By Ship	(Rs.)	0	-
	Other Means	(Rs.)	0	-
13.	Adjustment (+/-) in amount charged made by Railways/Transport Company	(Rs.)	0	-
14.	Demurrage Charges, if any	(Rs.)	0	-
15.	Cost of diesel in transporting oil through MGR system, if applicable	(Rs.)	0	-
16.	Total transportation charges (12+13+14+15)	(Rs.)	0	-
17.	Total amount charged for oil supplied including transportation (11+16)	(Rs.)	15795884	-
E)	TOTAL COST			
18.	Landed cost of Oil (2+17)/(1+7)	Rs./KL	65305.89	-
19.	Blending Ratio (Domestic/Imported)	%		
20.	Weighted average cost of Oil for preceding three months	Rs./KL		-
F)	QUALITY			
21.	GCV of Domestic Oil of the opening oil stock as per bill of Oil Company	(kCal/ Lit)	NA	-
22.	GCV of Domestic Oil supplied as per bill of Oil Company	(kCal/ Lit)	NA	-
23.	GCV of Imported Oil of the opening stock as per bill Oil Company	(kCal/ Lit)	NA	-
24.	GCV of Imported Oil supplied as per bill Oil Company	(kCal/ Lit)	NA	-
25.	Weighted average GCV of oil as Billed	(kCal/ Lit)		-
26.	GCV of Domestic Oil of the opening stock as received at Station	(kCal/ Lit)	9749.91	-
27.	GCV of Domestic Oil supplied as received at Station	(kCal/ Lit)	9734.11	-
28.	GCV of Imported Oil of opening stock as received at Station	(kCal/ Lit)		-
29.	GCV of Imported Oil supplied as received at Station	(kCal/ Lit)		-
30.	Weighted average GCV of oil as Received	(kCal/ Lit)	9748.59	_