

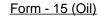


Details/Information to be Submitted in respect of Fuel for Computation of Energy Charges

Name of the Petitioner : Damodar Valley Corporation

Name of the Generating BTPS-A

SI	DESCRIPTION	UNIT	Domestic	Imported
A)	OPENING QUANTITY			
1.	Opening quantity of Oil	(KL)	3220.58	=
2.	Value of Stock	(Rs.)	188140835.6	-
B)	QUANTITY			
3.	Quantity of Oil supplied by Oil Company	(KL)	0	-
4.	Adjustment (+/-) in quantity supplied made by Oil Company	(KL)	0	-
5.	Oil supplied by Oil Company (3+4)	(KL)	0	-
6.	Normative Transit & Handling Losses (For oil based Projects)	(KL)	0	-
7.	Net Oil Supplied (5-7)	(KL)	0	-
C)	PRICE			
8.	Amount charged by the Oil Company	(Rs.)	0	-
9.	Adjustment (+/-) in amount charged made by Oil Company	(Rs.)	0	-
10.	Handling, Sampling and such other similar charges	(Rs.)	0	-
11.	Total amount charged (8+9+10)	(Rs.)	0	-
D)	TRANSPORTATION			
12.	Transportation charges by rail/ship/road/other transport	(Rs.)	0	-
	By Rail	(Rs.)	0	-
	By Road	(Rs.)	0	=
	By Ship	(Rs.)	0	-
	Other Means	(Rs.)	0	=
13.	Adjustment (+/-) in amount charged made by Railways/Transport Company	(Rs.)	0	-
14.	Demurrage Charges, if any	(Rs.)	0	-
15.	Cost of diesel in transporting oil through MGR system, if applicable	(Rs.)	0	-
16.	Total transportation charges (12+13+14+15)	(Rs.)	0	-
17.	Total amount charged for oil supplied including transportation (11+16)	(Rs.)	0	-
E)	TOTAL COST			
18.	Landed cost of Oil (2+17)/(1+7)	Rs./KL	58418.31	-
19.	Blending Ratio (Domestic/Imported)	%		
20.	Weighted average cost of Oil for preceding three months	Rs./KL		-
F)	QUALITY			
21.	GCV of Domestic Oil of the opening oil stock as per bill of Oil Company	(kCal/ Lit)	NA	-
22.	GCV of Domestic Oil supplied as per bill of Oil Company	(kCal/ Lit)	NA	-
23.	GCV of Imported Oil of the opening stock as per bill Oil Company	(kCal/ Lit)	NA	-
24.	GCV of Imported Oil supplied as per bill Oil Company	(kCal/ Lit)	NA	-
25.	Weighted average GCV of oil as Billed	(kCal/ Lit)		-
26.	GCV of Domestic Oil of the opening stock as received at Station	(kCal/ Lit)	9623.12	-
27.	GCV of Domestic Oil supplied as received at Station	(kCal/ Lit)	0	-
28.	GCV of Imported Oil of opening stock as received at Station	(kCal/ Lit)		-
29.	GCV of Imported Oil supplied as received at Station	(kCal/ Lit)		-
30.	Weighted average GCV of oil as Received	(kCal/ Lit)	9623.12	-






Details/Information to be Submitted in respect of Fuel for Computation of Energy Charges

Name of the Petitioner : Damodar Valley Corporation

Name of the Generating CTPS (7-8)

SI	DESCRIPTION	UNIT	<u>Domestic</u>	Imported
A)	OPENING QUANTITY			<u>-</u>
1.	Opening quantity of Oil	(KL)	1620.99	-
2.	Value of Stock	(Rs.)	127744593.89	-
B)	QUANTITY			
3.	Quantity of Oil supplied by Oil Company	(KL)	0	-
4.	Adjustment (+/-) in quantity supplied made by Oil Company	(KL)	0	-
5.	Oil supplied by Oil Company (3+4)	(KL)	0	-
6.	Normative Transit & Handling Losses (For oil based Projects)	(KL)	0	-
7.	Net Oil Supplied (5-7)	(KL)	0	-
C)	PRICE			
8.	Amount charged by the Oil Company	(Rs.)	0	-
9.	Adjustment (+/-) in amount charged made by Oil Company	(Rs.)	0	-
10.	Handling, Sampling and such other similar charges	(Rs.)	0	-
11.	Total amount charged (8+9+10)	(Rs.)	0	-
D)	TRANSPORTATION			
12.	Transportation charges by rail/ship/road/other transport	(Rs.)	0	-
	By Rail	(Rs.)	0	-
	By Road	(Rs.)	0	-
	By Ship	(Rs.)	0	-
	Other Means	(Rs.)	0	-
13.	Adjustment (+/-) in amount charged made by Railways/Transport Company	(Rs.)	0	-
14.	Demurrage Charges, if any	(Rs.)	0	-
15.	Cost of diesel in transporting oil through MGR system, if applicable	(Rs.)	0	-
16.	Total transportation charges (12+13+14+15)	(Rs.)	0	-
17.	Total amount charged for oil supplied including transportation (11+16)	(Rs.)	0	-
E)	TOTAL COST			
18.	Landed cost of Oil (2+17)/(1+7)	Rs./KL	78806.53	-
19.	Blending Ratio (Domestic/Imported)	%		
20.	Weighted average cost of Oil for preceding three months	Rs./KL		-
F)	QUALITY			
21.	GCV of Domestic Oil of the opening oil stock as per bill of Oil Company	(kCal/ Lit)	NA	-
22.	GCV of Domestic Oil supplied as per bill of Oil Company	(kCal/ Lit)	NA	-
23.	GCV of Imported Oil of the opening stock as per bill Oil Company	(kCal/ Lit)	NA	-
24.	GCV of Imported Oil supplied as per bill Oil Company	(kCal/ Lit)	NA	-
25.	Weighted average GCV of oil as Billed	(kCal/ Lit)		-
26.	GCV of Domestic Oil of the opening stock as received at Station	(kCal/ Lit)	9814.82	-
27.	GCV of Domestic Oil supplied as received at Station	(kCal/ Lit)	0	-
28.	GCV of Imported Oil of opening stock as received at Station	(kCal/ Lit)		-
29.	GCV of Imported Oil supplied as received at Station	(kCal/ Lit)		-
30.	Weighted average GCV of oil as Received	(kCal/ Lit)	9814.82	-






Details/Information to be Submitted in respect of Fuel for Computation of Energy Charges

Name of the Petitioner : Damodar Valley Corporation

Name of the Generating DSTPS (1-2)

SI	DESCRIPTION	UNIT	Domestic	Imported
A)	OPENING QUANTITY			
1.	Opening quantity of Oil	(KL)	1918.87	-
2.	Value of Stock	(Rs.)	113694171.68	-
B)	QUANTITY			
3.	Quantity of Oil supplied by Oil Company	(KL)	0	-
4.	Adjustment (+/-) in quantity supplied made by Oil Company	(KL)	0	-
5.	Oil supplied by Oil Company (3+4)	(KL)	0	-
6.	Normative Transit & Handling Losses (For oil based Projects)	(KL)	0	-
7.	Net Oil Supplied (5-7)	(KL)	0	-
C)	PRICE			
8.	Amount charged by the Oil Company	(Rs.)	0	-
9.	Adjustment (+/-) in amount charged made by Oil Company	(Rs.)	0	-
10.	Handling, Sampling and such other similar charges	(Rs.)	0	-
11.	Total amount charged (8+9+10)	(Rs.)	0	
D)	TRANSPORTATION			
12.	Transportation charges by rail/ship/road/other transport	(Rs.)	0	-
	By Rail	(Rs.)	0	-
	By Road	(Rs.)	0	-
	By Ship	(Rs.)	0	-
	Other Means	(Rs.)	0	-
13.	Adjustment (+/-) in amount charged made by Railways/Transport Company	(Rs.)	0	-
14.	Demurrage Charges, if any	(Rs.)	0	-
15.	Cost of diesel in transporting oil through MGR system, if applicable	(Rs.)	0	-
16.	Total transportation charges (12+13+14+15)	(Rs.)	0	-
17.	Total amount charged for oil supplied including transportation (11+16)	(Rs.)	0	-
E)	TOTAL COST			
18.	Landed cost of Oil (2+17)/(1+7)	Rs./KL	59250.59	-
19.	Blending Ratio (Domestic/Imported)	%		
20.	Weighted average cost of Oil for preceding three months	Rs./KL		-
F)	QUALITY			
21.	GCV of Domestic Oil of the opening oil stock as per bill of Oil Company	(kCal/ Lit)	NA	-
22.	GCV of Domestic Oil supplied as per bill of Oil Company	(kCal/ Lit)	NA	-
23.	GCV of Imported Oil of the opening stock as per bill Oil Company	(kCal/ Lit)	NA	-
24.	GCV of Imported Oil supplied as per bill Oil Company	(kCal/ Lit)	NA	-
25.	Weighted average GCV of oil as Billed	(kCal/ Lit)		-
26.	GCV of Domestic Oil of the opening stock as received at Station	(kCal/ Lit)	10296.94	-
27.	GCV of Domestic Oil supplied as received at Station	(kCal/ Lit)	0	-
28.	GCV of Imported Oil of opening stock as received at Station	(kCal/ Lit)		-
29.	GCV of Imported Oil supplied as received at Station	(kCal/ Lit)		-
30.	Weighted average GCV of oil as Received	(kCal/ Lit)	10296.94	-






Details/Information to be Submitted in respect of Fuel for Computation of Energy Charges

Name of the Petitioner : Damodar Valley Corporation

Name of the Generating KTPS (1-2)

SI	DESCRIPTION	UNIT	<u>Domestic</u>	Imported
A)	OPENING QUANTITY			
1.	Opening quantity of Oil	(KL)	3397.43	-
2.	Value of Stock	(Rs.)	190219254.82	-
B)	QUANTITY			
3.	Quantity of Oil supplied by Oil Company	(KL)	0	-
4.	Adjustment (+/-) in quantity supplied made by Oil Company	(KL)	0	-
5.	Oil supplied by Oil Company (3+4)	(KL)	0	-
6.	Normative Transit & Handling Losses (For oil based Projects)	(KL)	0	-
7.	Net Oil Supplied (5-7)	(KL)	0	-
C)	PRICE			
8.	Amount charged by the Oil Company	(Rs.)	0	-
9.	Adjustment (+/-) in amount charged made by Oil Company	(Rs.)	0	-
10.	Handling, Sampling and such other similar charges	(Rs.)	0	-
11.	Total amount charged (8+9+10)	(Rs.)	0	-
D)	TRANSPORTATION			
12.	Transportation charges by rail/ship/road/other transport	(Rs.)	0	-
	By Rail	(Rs.)	0	-
	By Road	(Rs.)	0	-
	By Ship	(Rs.)	0	-
	Other Means	(Rs.)	0	-
13.	Adjustment (+/-) in amount charged made by Railways/Transport Company	(Rs.)	0	-
14.	Demurrage Charges, if any	(Rs.)	0	-
15.	Cost of diesel in transporting oil through MGR system, if applicable	(Rs.)	0	-
16.	Total transportation charges (12+13+14+15)	(Rs.)	0	-
17.	Total amount charged for oil supplied including transportation (11+16)	(Rs.)	0	-
E)	TOTAL COST			
18.	Landed cost of Oil (2+17)/(1+7)	Rs./KL	55989.16	-
19.	Blending Ratio (Domestic/Imported)	%		
20.	Weighted average cost of Oil for preceding three months	Rs./KL		-
F)	QUALITY			
21.	GCV of Domestic Oil of the opening oil stock as per bill of Oil Company	(kCal/ Lit)	NA	-
22.	GCV of Domestic Oil supplied as per bill of Oil Company	(kCal/ Lit)	NA	-
23.	GCV of Imported Oil of the opening stock as per bill Oil Company	(kCal/ Lit)	NA	-
24.	GCV of Imported Oil supplied as per bill Oil Company	(kCal/ Lit)	NA	-
25.	Weighted average GCV of oil as Billed	(kCal/ Lit)		-
26.	GCV of Domestic Oil of the opening stock as received at Station	(kCal/ Lit)	10394.13	-
27.	GCV of Domestic Oil supplied as received at Station	(kCal/ Lit)	0	-
28.	GCV of Imported Oil of opening stock as received at Station	(kCal/ Lit)		-
29.	GCV of Imported Oil supplied as received at Station	(kCal/ Lit)		-
30.	Weighted average GCV of oil as Received	(kCal/ Lit)	10394.13	-






Details/Information to be Submitted in respect of Fuel for Computation of Energy Charges

Name of the Petitioner : Damodar Valley Corporation

Name of the Generating MTPS (1-4)

SI	DESCRIPTION	UNIT	Domestic	Imported
A)	OPENING QUANTITY			
1.	Opening quantity of Oil	(KL)	2534.79	-
2.	Value of Stock	(Rs.)	193153067.95	-
B)	QUANTITY			
3.	Quantity of Oil supplied by Oil Company	(KL)	0	-
4.	Adjustment (+/-) in quantity supplied made by Oil Company	(KL)	0	-
5.	Oil supplied by Oil Company (3+4)	(KL)	0	-
6.	Normative Transit & Handling Losses (For oil based Projects)	(KL)	0	-
7.	Net Oil Supplied (5-7)	(KL)	0	-
C)	PRICE			
8.	Amount charged by the Oil Company	(Rs.)	0	-
9.	Adjustment (+/-) in amount charged made by Oil Company	(Rs.)	0	-
10.	Handling, Sampling and such other similar charges	(Rs.)	0	-
11.	Total amount charged (8+9+10)	(Rs.)	0	-
D)	TRANSPORTATION			
12.	Transportation charges by rail/ship/road/other transport	(Rs.)	0	-
	By Rail	(Rs.)	0	-
	By Road	(Rs.)	0	-
	By Ship	(Rs.)	0	-
	Other Means	(Rs.)	0	-
13.	Adjustment (+/-) in amount charged made by Railways/Transport Company	(Rs.)	0	-
14.	Demurrage Charges, if any	(Rs.)	0	-
15.	Cost of diesel in transporting oil through MGR system, if applicable	(Rs.)	0	-
16.	Total transportation charges (12+13+14+15)	(Rs.)	0	-
17.	Total amount charged for oil supplied including transportation (11+16)	(Rs.)	0	-
E)	TOTAL COST			
18.	Landed cost of Oil (2+17)/(1+7)	Rs./KL	76200.82	-
19.	Blending Ratio (Domestic/Imported)	%		
20.	Weighted average cost of Oil for preceding three months	Rs./KL		-
F)	QUALITY			
21.	GCV of Domestic Oil of the opening oil stock as per bill of Oil Company	(kCal/ Lit)	NA	-
22.	GCV of Domestic Oil supplied as per bill of Oil Company	(kCal/ Lit)	NA	-
23.	GCV of Imported Oil of the opening stock as per bill Oil Company	(kCal/ Lit)	NA	-
24.	GCV of Imported Oil supplied as per bill Oil Company	(kCal/ Lit)	NA	-
25.	Weighted average GCV of oil as Billed	(kCal/ Lit)		-
26.	GCV of Domestic Oil of the opening stock as received at Station	(kCal/ Lit)	10003.32	-
27.	GCV of Domestic Oil supplied as received at Station	(kCal/ Lit)	0	-
28.	GCV of Imported Oil of opening stock as received at Station	(kCal/ Lit)		-
29.	GCV of Imported Oil supplied as received at Station	(kCal/ Lit)		-
	Weighted average GCV of oil as Received	(kCal/ Lit)	10003.32	






Details/Information to be Submitted in respect of Fuel for Computation of Energy Charges

Name of the Petitioner : Damodar Valley Corporation

Name of the Generating MTPS (5-6)

SI	DESCRIPTION	UNIT	<u>Domestic</u>	Imported
A)	OPENING QUANTITY			
1.	Opening quantity of Oil	(KL)	1982.59	-
2.	Value of Stock	(Rs.)	156491925.57	-
B)	QUANTITY			
3.	Quantity of Oil supplied by Oil Company	(KL)	0	-
4.	Adjustment (+/-) in quantity supplied made by Oil Company	(KL)	0	-
5.	Oil supplied by Oil Company (3+4)	(KL)	0	-
6.	Normative Transit & Handling Losses (For oil based Projects)	(KL)	0	-
7.	Net Oil Supplied (5-7)	(KL)	0	-
C)	PRICE			
8.	Amount charged by the Oil Company	(Rs.)	0	-
9.	Adjustment (+/-) in amount charged made by Oil Company	(Rs.)	0	-
10.	Handling, Sampling and such other similar charges	(Rs.)	0	-
11.	Total amount charged (8+9+10)	(Rs.)	0	-
D)	TRANSPORTATION			
12.	Transportation charges by rail/ship/road/other transport	(Rs.)	0	-
	By Rail	(Rs.)	0	-
	By Road	(Rs.)	0	-
	By Ship	(Rs.)	0	-
	Other Means	(Rs.)	0	-
13.	Adjustment (+/-) in amount charged made by Railways/Transport Company	(Rs.)	0	-
14.	Demurrage Charges, if any	(Rs.)	0	=
15.	Cost of diesel in transporting oil through MGR system, if applicable	(Rs.)	0	-
16.	Total transportation charges (12+13+14+15)	(Rs.)	0	-
17.	Total amount charged for oil supplied including transportation (11+16)	(Rs.)	0	-
E)	TOTAL COST			
18.	Landed cost of Oil (2+17)/(1+7)	Rs./KL	78933.08	-
19.	Blending Ratio (Domestic/Imported)	%		
20.	Weighted average cost of Oil for preceding three months	Rs./KL		-
F)	QUALITY			
21.	GCV of Domestic Oil of the opening oil stock as per bill of Oil Company	(kCal/ Lit)	NA	-
22.	GCV of Domestic Oil supplied as per bill of Oil Company	(kCal/ Lit)	NA	-
23.	GCV of Imported Oil of the opening stock as per bill Oil Company	(kCal/ Lit)	NA	-
24.	GCV of Imported Oil supplied as per bill Oil Company	(kCal/ Lit)	NA	-
25.	Weighted average GCV of oil as Billed	(kCal/ Lit)		-
26.	GCV of Domestic Oil of the opening stock as received at Station	(kCal/ Lit)	10005.35	-
27.	GCV of Domestic Oil supplied as received at Station	(kCal/ Lit)	0	-
28.	GCV of Imported Oil of opening stock as received at Station	(kCal/ Lit)		-
29.	GCV of Imported Oil supplied as received at Station	(kCal/ Lit)		-
30.	Weighted average GCV of oil as Received	(kCal/ Lit)	10005.35	-






Details/Information to be Submitted in respect of Fuel for Computation of Energy Charges

Name of the Petitioner : Damodar Valley Corporation

Name of the Generating MTPS (7-8)

SI	DESCRIPTION	UNIT	Domestic	Imported
A)	OPENING QUANTITY			
1.	Opening quantity of Oil	(KL)	2483.38	-
2.	Value of Stock	(Rs.)	189996248.11	-
B)	QUANTITY			
3.	Quantity of Oil supplied by Oil Company	(KL)	0	-
4.	Adjustment (+/-) in quantity supplied made by Oil Company	(KL)	0	-
5.	Oil supplied by Oil Company (3+4)	(KL)	0	-
6.	Normative Transit & Handling Losses (For oil based Projects)	(KL)	0	-
7.	Net Oil Supplied (5-7)	(KL)	0	-
C)	PRICE			
8.	Amount charged by the Oil Company	(Rs.)	0	-
9.	Adjustment (+/-) in amount charged made by Oil Company	(Rs.)	0	-
10.	Handling, Sampling and such other similar charges	(Rs.)	0	-
11.	Total amount charged (8+9+10)	(Rs.)	0	-
D)	TRANSPORTATION			
12.	Transportation charges by rail/ship/road/other transport	(Rs.)	0	-
	By Rail	(Rs.)	0	-
	By Road	(Rs.)	0	-
	By Ship	(Rs.)	0	-
	Other Means	(Rs.)	0	-
13.	Adjustment (+/-) in amount charged made by Railways/Transport Company	(Rs.)	0	-
14.	Demurrage Charges, if any	(Rs.)	0	-
15.	Cost of diesel in transporting oil through MGR system, if applicable	(Rs.)	0	-
16.	Total transportation charges (12+13+14+15)	(Rs.)	0	-
17.	Total amount charged for oil supplied including transportation (11+16)	(Rs.)	0	-
E)	TOTAL COST			
18.	Landed cost of Oil (2+17)/(1+7)	Rs./KL	76507.12	-
19.	Blending Ratio (Domestic/Imported)	%		
20.	Weighted average cost of Oil for preceding three months	Rs./KL		-
F)	QUALITY			
21.	GCV of Domestic Oil of the opening oil stock as per bill of Oil Company	(kCal/ Lit)	NA	-
22.	GCV of Domestic Oil supplied as per bill of Oil Company	(kCal/ Lit)	NA	-
23.	GCV of Imported Oil of the opening stock as per bill Oil Company	(kCal/ Lit)	NA	-
24.	GCV of Imported Oil supplied as per bill Oil Company	(kCal/ Lit)	NA	-
25.	Weighted average GCV of oil as Billed	(kCal/ Lit)		-
26.	GCV of Domestic Oil of the opening stock as received at Station	(kCal/ Lit)	10004.02	-
27.	GCV of Domestic Oil supplied as received at Station	(kCal/ Lit)	0	-
28.	GCV of Imported Oil of opening stock as received at Station	(kCal/ Lit)		-
29.	GCV of Imported Oil supplied as received at Station	(kCal/ Lit)		-
30.	Weighted average GCV of oil as Received	(kCal/ Lit)	10004.02	





Details/Information to be Submitted in respect of Fuel for Computation of Energy Charges

Name of the Petitioner : Damodar Valley Corporation

Name of the Generating RTPS (1-2)

SI	DESCRIPTION	UNIT	<u>Domestic</u>	Imported
A)	OPENING QUANTITY			
1.	Opening quantity of Oil	(KL)	1908.87	-
2.	Value of Stock	(Rs.)	138318961	-
B)	QUANTITY			
3.	Quantity of Oil supplied by Oil Company	(KL)	434.96	-
4.	Adjustment (+/-) in quantity supplied made by Oil Company	(KL)	0	-
5.	Oil supplied by Oil Company (3+4)	(KL)	434.96	-
6.	Normative Transit & Handling Losses (For oil based Projects)	(KL)	0	-
7.	Net Oil Supplied (5-7)	(KL)	434.96	-
C)	PRICE			
8.	Amount charged by the Oil Company	(Rs.)	36446695.4	-
9.	Adjustment (+/-) in amount charged made by Oil Company	(Rs.)	0	-
10.	Handling, Sampling and such other similar charges	(Rs.)	0	-
11.	Total amount charged (8+9+10)	(Rs.)	36446695.4	-
D)	TRANSPORTATION			
12.	Transportation charges by rail/ship/road/other transport	(Rs.)	0	-
	By Rail	(Rs.)	0	
	By Road	(Rs.)	0	-
	By Ship	(Rs.)	0	-
	Other Means	(Rs.)	0	-
13.	Adjustment (+/-) in amount charged made by Railways/Transport Company	(Rs.)	0	-
14.	Demurrage Charges, if any	(Rs.)	0	-
15.	Cost of diesel in transporting oil through MGR system, if applicable	(Rs.)	0	-
16.	Total transportation charges (12+13+14+15)	(Rs.)	0	-
17.	Total amount charged for oil supplied including transportation (11+16)	(Rs.)	36446695.4	-
E)	TOTAL COST			
18.	Landed cost of Oil (2+17)/(1+7)	Rs./KL	74564.13	-
19.	Blending Ratio (Domestic/Imported)	%		
20.	Weighted average cost of Oil for preceding three months	Rs./KL		-
F)	QUALITY			
21.	GCV of Domestic Oil of the opening oil stock as per bill of Oil Company	(kCal/ Lit)	NA	-
22.	GCV of Domestic Oil supplied as per bill of Oil Company	(kCal/ Lit)	NA	-
23.	GCV of Imported Oil of the opening stock as per bill Oil Company	(kCal/ Lit)	NA	-
24.	GCV of Imported Oil supplied as per bill Oil Company	(kCal/ Lit)	NA	-
25.	Weighted average GCV of oil as Billed	(kCal/ Lit)		-
26.	GCV of Domestic Oil of the opening stock as received at Station	(kCal/ Lit)	9388.03	-
27.	GCV of Domestic Oil supplied as received at Station	(kCal/ Lit)	9010.14	-
28.	GCV of Imported Oil of opening stock as received at Station	(kCal/ Lit)		-
29.	GCV of Imported Oil supplied as received at Station	(kCal/ Lit)		-
30.	Weighted average GCV of oil as Received	(kCal/ Lit)	9317.9	-